



### 

### What is IPM?

★ IPM takes advantage of all appropriate pest management options including, but not limited to, the careful use of pesticides

W
Why Have an IPM
★ Save money
★ Lessen possible hazards
★ People
★ Property and
★ Environment
★ Educated residents
★ Makes HUD happy





### How to Implement an IPM in 5 Basic Steps

- 1. Inspect and monitor
- 2. Identify bed bugs
- 3. Establish acceptable thresholds
- 4. Make a plan
- 5. Ensure plan effectiveness






### 1. INSPECT AND MONITOR



### **Inspect and Monitor**

- ★ Set up resident unit inspections
- ★ Inspect each room
- ★ Place monitors
- ★ Re-inspect after one week









## Unit Inspections ★ Where to Look for Bed Bugs ★ Check the sheets, pillows and blankets for bugs and stains ★ Look under the mattress and pillows ★ Check the seams and puckers of the mattress and box spring

### Unit Inspections ★ Where to Look for Bed Bugs ★ Look at the bed frame for bugs and stains ★ Check the floor, carpet edges and moldings ★ Look inside and underneath drawers ★ Look at radios, phones, clocks near the bed or on a night stand may also be


hiding places for bed bugs

۱	I		
١		l	

### **Move-out Inspections**

- ★ Do a thorough inspection of the unit
- ★ Check baseboards
- ★ Check carpets
- ★ Check mini blinds/curtains
- \* Check ceiling especially popcorn ceilings
- ★ Check closet tracks

			units of focus and coordi in the front of the IPM log		orts. This shee	t unites pesi	contro	l, h	ousing	g, and maintenance
Date Unit / Location	Name of Staff Member / Technician	Pest Level	Repair	s Needed	Recent or Current Focus Unit?	House	ko	ping	/ Lease Compliance	
				Note any pests and circle the level of infestation, involve your PMP.		Check when completed	Yes or No	Housekeeping level* (circle one)		
			Type of Pest: Light Moderate Heavy				С	F	P	
			Type of Pest: Light Moderate Heavy				С	F	Р	
			Type of Pest: Light Moderate Heavy				С	F	p	





# What is a Bed Bug? ★ Bed bugs are small wingless insects that feed on blood of humans or warm blooded animals ★ Bed bugs are reddish or brownish flat bugs ★ Bed bugs are nocturnal ★ A full grown bed bug is about the size of an apple seed ★ They molt in between feedings





### **History**

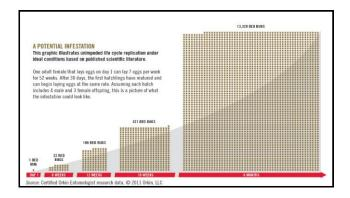
- ★ Bed bugs date back to the 1700s
- ★ Bed bugs we almost eradicated between 1950 to the early 1970s
- ★ In 1972 DDT was banned
- ★ Reports have increased by 81% since the year 2000
- ★ 9 out of 10 Pest Control Companies have treated for bed bugs

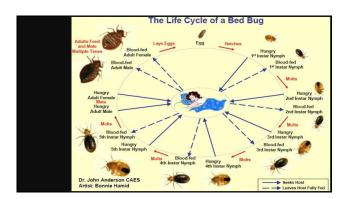


### Why the Increase

- ★ Growth from nymph to adult is completed in 37 to 128 days
- ★ A blood meal is required between molts. Usually takes 8 days between molts

# Why the Increase ★ Female lays 5-50 eggs on rough surfaces usually in cracks ★ Female lays 200 to 500 eggs in lifetime ★ Eggs hatch in about 10 days





## items

### Why the Increase

- ★ World travel has increased
- ★ Garage sales
- ★ Increase in Homeless Shelters
- ★ Increase in Public Transit
- ★ Improper disposal of infested



## 2015 TOP 50 Bed Bug Cities

	How Do Bed Bugs Find a "Meal
	★ Bed bug travel along pipes and through wall cracks and electrical outlets
V AND	★ The are able to sense temperature and carbon dioxide
	★ They are attracted to oily skin
	★ A bed bug can go as long as a year without a blood meal

### **Bed Bug Bites**

- ★ They usually feed about an hour or two before sunrise
- ★ As they bite they inject and anticoagulant to get the blood flowing

minutes then they return to a

### Bed Bug Bites ★ Their saliva also contains an anesthetic causing the bite to be painless while they are feeding ★ They only feed for about 5

hiding place

	Bed Bug Bites
	★ A lot of people have allergic reactions to the bites causing welts and severe itching
W	★ Severe infestations can cause people to suffer from sleeplessness, they become irritable and may even develop an iron deficiency
	★ Some people do not have any reaction to the bites
	★ Bed bugs do not transmit disease





Establish Acceptable Thresholds
★ How many are too many
★ Determine acceptable pest levels
★ Determine level of control
★ Eradication is often impossible
★ Keeps bed bugs from forming a genetic biases
★ What happens when the threshold is exceeded?








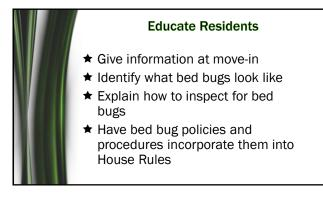
### **Reduce Clutter**

- ★ Work with residents to ensure clutter is reduced
- ★ Seek community resources for residents that have hoarding problems
- ★ Eliminate hiding places
- ★ Make the bed an island









	Educate Residents
	★ Show the video found at:
$\mathbb{V}$	<ul> <li>★ 17 Minute Video in English and Spanish</li> <li>★ http://www.stoppests.org/working-with-residents/residents-briefing-video/</li> </ul>
	or
	* 8 Minute Video in English
	http://www.onpha.on.ca/AM/Template.cfm?Section=Video_Library&CONTENTID=5524&TEMPLATE=/CM/ContentDisplay.cfm

### Educate Residents ★ Give brochure ★ Provide ongoing training about how bud bugs are brought into the unit/building





Education				
★ Teach your residents how to be vigilant when they are traveling				

### Incentive to Report ★ Offer gift cards to residents who report bed bugs and bed bugs are found during a subsequent inspection.

## ★ Check transverse have been ★ http://www ★ http://www ★ http://www ★ http://www ★ User revise

### Before travel

- ★ Check travel websites to see if there have been reports of bed bugs
- \* http://www.tripadvisor.com
- ★ http://www.hotelchatter.com
- ★ http://www.bedbugregistry.com
- \* http://www.bedbugcentral.com
- ★ User reviews on the hotel's website

### Once in the Hotel Room

- ★ Peel back the bed sheets, check the mattress, pay special attention to the seams
- ★ Check mattress tag
- ★ Check behind the headboard if possible



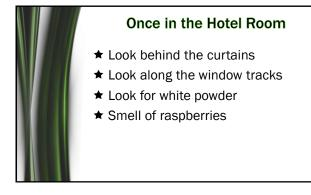


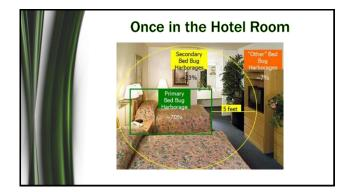




















Greatest Inven	tion Ever!
r Simply place your clothes into a GreenCl with the attached dissolvable tie strip, w machine and drop the bag into the mach normal detergent and set the cycle to ho turn the washer on. When you return onl will remain free of bed bugs.	alk to your laundry iine, add your t laundering and
	Greenclean troubstile Landy Rigs

## What to do When You Get Home ★ Remember bed bugs are "Hitchhikers" ★ Unpack luggage away from the bedroom ★ Launder clothes in the hottest water possible ★ Dry-cleaning ★ Items can be put in black trash bags



Questions to Ask an Exterminator
★ Does your company treat for bed bugs
★ How long have you been treating for bed bugs
★ Can you provide references
★ Do you charge an inspection fee

### **Questions to Ask an Exterminator**

- ★ What do you use to treat bed bugs
- ★ Do you rotate your chemicals
- ★ Do you only use pesticides recommended for bed bugs
- ★ Do you offer steam cleaning or other types of heat treatments

### Develop an Integrated Pest Management (IPM) Plan

This is a plan to help prevent and respond to pests

http://www.stoppests.org

I	I	

### **Addressing Infestations**

- ★ Within 24 hours, the Owner/Agent (O/A) should respond or make contact with the resident if there is a report of bed bugs.
- ★ The O/A should provide:
- ★ Information about bed bugs
- ★ Discuss pre-inspections measures the resident should take

### Addressing Infestations ★ The O/A or a qualified third party trained in bed bug detection should inspect the unit to determine if bed bugs are present



★ The inspection should cover the unit reporting the infestation and no less than surrounding apartments consisting of the units above, below, left and right, and should be completed within 3 calendar days of a resident complaint if possible

7	5	

I		

### **Addressing Infestations**

★ If reputable, licensed pest control companies are unattainable within three calendar days, the O/A is required to retain documentation of the efforts to obtain qualified services

١	I		
	۱		

### **Addressing Infestations**

★ When an infestation is identified the surrounding units should be treated

	I	
I		

### **Treatment Should Include**

- ★ A balance of pesticide and nonpesticide treatment
- ★ Freezing
- ★ Heat
- ★ Diatomaceous Earth
- ★ Isolation
- ★ Pesticides (rotate)

	Use of Pesticides
	★ Signal Words
	★ CAUTION
M	★ WARNING
	★ DANGER
	★ Must be registered with the EPA

How IPM differs from calendar-based extermination	
IPM	Calendar-Based Extermination
Inspection with a flashlight and monitoring are used to identify priority areas (where infestation exists or pest risk is high) for the best use of resources and staff time	Calendar-based use of pesticides throughout the building with quick inspection
Solves the infestation and prevents future occurrences	Results last only as long as the pesticide remains active
Takes into account pest behavior and life cycles and uses solutions that prevent pest population growth	Success depends on each pest coming in contact with a pesticide
Protects sensitive individuals from exposure to chemicals	Limited notification and posting about pesticides; alternatives rarely offered to sensitive individuals



### 

### \* \* \* \* \*

### **IPM Coordinator**

- ★ This person is the leader of the team
- ★ Primary contact person
- ★ Ensures everyone is working together properly
- **★** Evaluates the program
- ★ Keeps records

### \* \*

### **Property Manager**

- ★ This person may also be the Coordinator
- ★ Responsible for resident compliance with the Lease and House Rules
- ★ Responsible for resident education
- ★ Supports the Maintenance team

	Pest Management Professional (PMP)
	★ Works with the Coordinator to schedule upcoming visits
W	★ Provides support with inspections and monitoring
Ш	★ Must be licensed if required by the State
	★ Should provide education to the property staff

### **Maintenance Team**

- ★ Respond to work-orders / service requests from residents about pest problems
- ★ Fix source of entry if possible such as cracks and holes
- ★ May in some cases help with unit preparation
- ★ Upkeep and monitoring of common areas
- ★ Uses the Tracking Log

### ★ Must adh lease★ Must und good hou of clutter

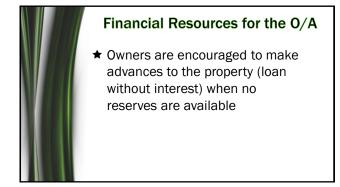
### Residents

- ★ Must adhere to the terms of the
- Must understand the importance of good housekeeping and reduction of clutter
- ★ Report problems immediately
- ★ Prepare unit for inspection and treatment

7	a

Resident Support Staff	
<ul> <li>★ Team that works with the resident in preparing the unit for treatment</li> <li>★ Local code enforcement</li> <li>★ Home health care workers</li> <li>★ Family / friends</li> <li>★ Faith based organizations</li> <li>★ Other support staff</li> </ul>	

### Funding and IPM



### Financial Resources for the O/A

★ The owner may also want to inquire if they are able to request an increase for pest control when completing the annual budget

ENSURE PLAN EFFECTIVENESS
---------------------------

### Tracking

- **★** Costs,
- **★** Success of treatment
- ★ Efficiency.
- ★ Ensure that you track data from the very beginning so you can see your progress

Costs
★ Track:
★ Pest management bills
★ Materials used
★ Staff time
 ★ Supplies provided to the residents

	Success of Treatment
	★ Track:
	★ Amount of pesticide used
11	★ Success rate of freezing or heat
1	<ul> <li>Number of pests captured in monitoring devices</li> </ul>





# IPM for Bed Bugs Include ★ Raising awareness through education on prevention of bed bugs ★ Inspecting infested areas, plus surrounding living spaces ★ Checking for bed bugs on luggage and clothes when returning home from a trip

### Looking for bed bugs or signs of infestation on secondhand items before bringing the items home ★ Correctly identifying the pest ★ Keeping records – including dates when and locations where pests are found

### IPM for Bed Bugs Include ★ Cleaning all items within a bed bug infested living area ★ Reducing clutter where bed bugs can hide ★ Eliminating bed bug habitats

### **IPM for Bed Bugs Include** ★ Physically removing bed bugs through cleaning ★ Using pesticides carefully according

to the label directions; and ★ Following up on inspections and

### possible treatments

### Owners are Strongly Encouraged to:

- ★ Provide training for staff to identify bed bugs
- ★ Follow the IPM plan

	Owners are Strongly Encouraged to:
$\mathbb{W}$	<ul> <li>★ Actively engage residents in efforts to prevent bed bugs</li> <li>★ Provide orientation for new residents and staff</li> </ul>
	<ul><li>★ Hold workshops</li><li>★ Encourage reporting</li></ul>

### Remember it ma benefits of your your property op management to eventually saves resources.

### **Final Note**

Remember it may take a while to see the benefits of your program; however, changing your property operations from reactive management to proactive management eventually saves you money, time and resources.

You will also be providing a healthier environment for your residents and for you and your staff.

### IPM for Affordable Housing Properties ★ Resources:

★ Stop Pests in Housing

www.stoppests.org

★ Rutgers Dept. of Entomology

http://njaes.rutgers.edu/bedbug/

★ The EPA

http://www.epa.gov/bedbugs/

★ http://www.epa.gov/pesticides/ki ds/hometour/label/read.htm

